Homework/Extension Step 1: Describe Turns

National Curriculum Objectives:

Mathematics Year 1: (1P2) <u>Describe position, direction and movement, including whole,</u> <u>half, quarter and three-quarter turns</u>

Differentiation:

Questions 1, 4 and 7 (Varied Fluency)

Developing Match the pictures to the turns they have made. Includes 3 different objects which have made a quarter turn or a half turn with direction given.

Expected Match the pictures to the turns they have made. Includes 3 of the same objects which have made a quarter turn, a half turn or a three quarter turn with direction given. Greater Depth Match the pictures to the turns they have made. Includes 3 of the same objects which have made a quarter turn, a half turn, or a three quarter turn with some given directions.

Questions 2, 5 and 8 (Varied Fluency)

Developing Identify which of the four objects has not made a quarter turn. Includes symmetrical objects.

Expected Identify which of the four objects has not made a full turn. Includes objects that have a clear orientation.

Greater Depth Identify which of the four objects has not made a three quarter turn. Includes objects that don't always have a clear orientation.

Questions 3, 6 and 9 (Reasoning and Problem Solving)

Developing Work out who is correctly describing the turns the object has made. Includes a half turn or a quarter turn in a given direction.

Expected Work out who is correctly describing the turns the object has made. Includes a quarter turn, half turn, three quarter turn or whole turn in a given direction.

Greater Depth Work out who is correctly describing the turns the object has made.

Includes an object without a clear orientation making a quarter turn, half turn, three quarter turn or whole turn in a given direction.

More <u>Year 1 Position and Direction</u> resources.

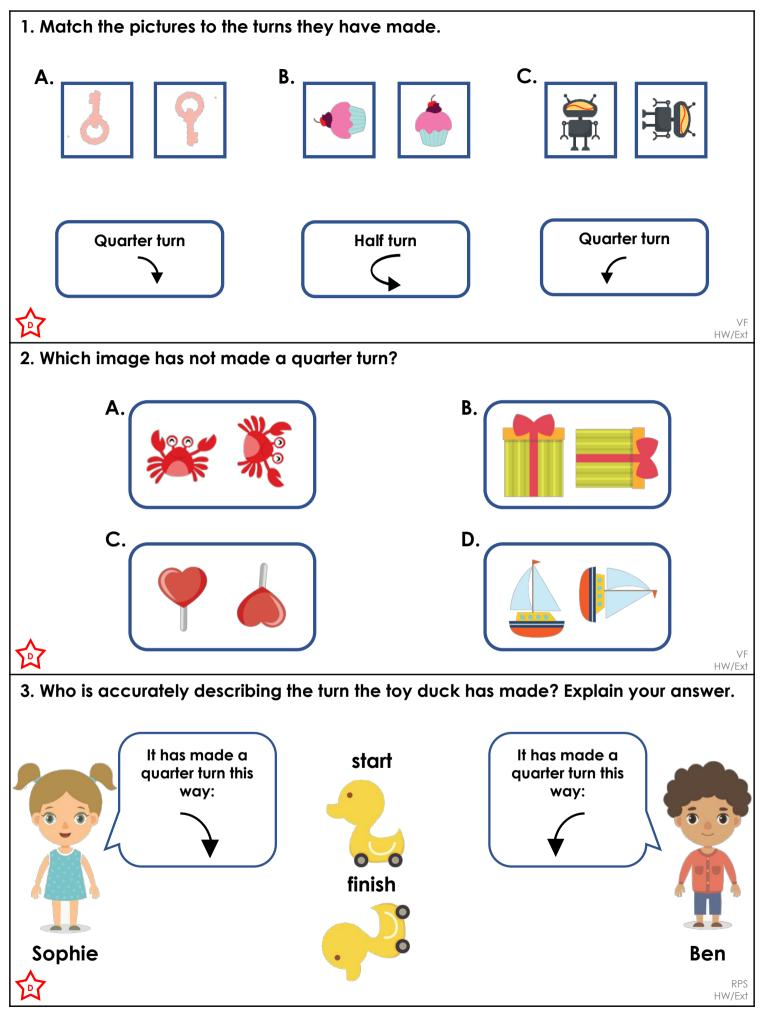
Did you like this resource? Don't forget to <u>review</u> it on our website.



classroomsecrets.co.uk

Homework/Extension – Describe Turns – Teaching Information

Describe Turns

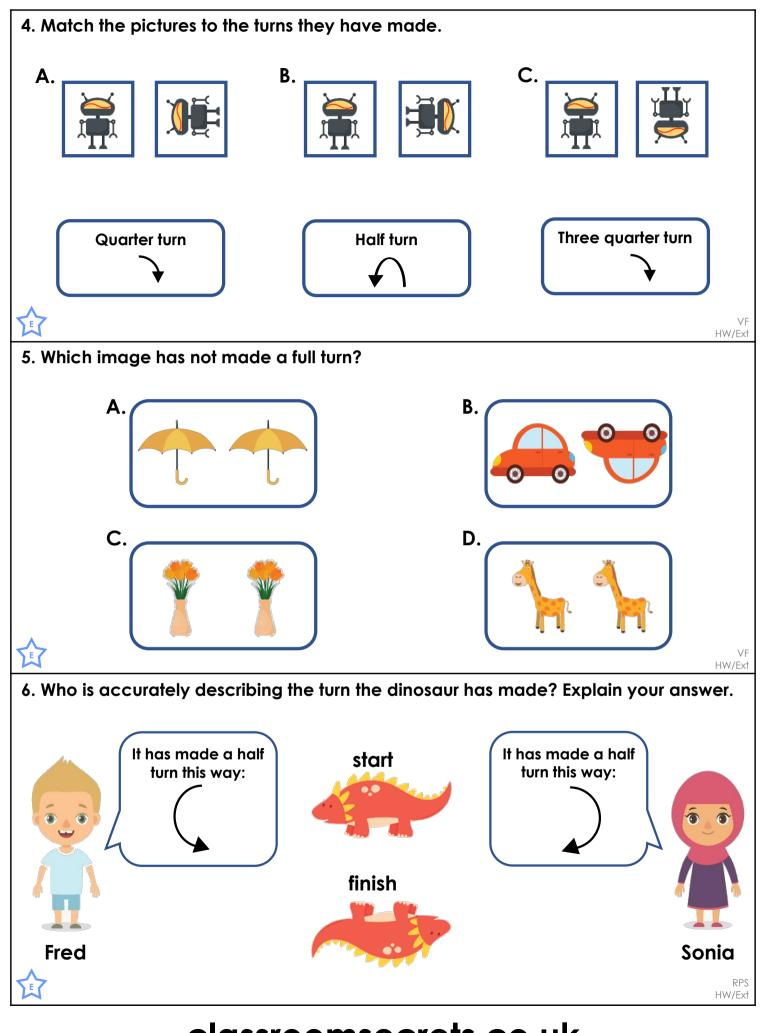


classroomsecrets.co.uk

© Classroom Secrets © Classroom Secrets Limited 2019

Homework/Extension – Describe Turns – Year 1 Developing

Describe Turns

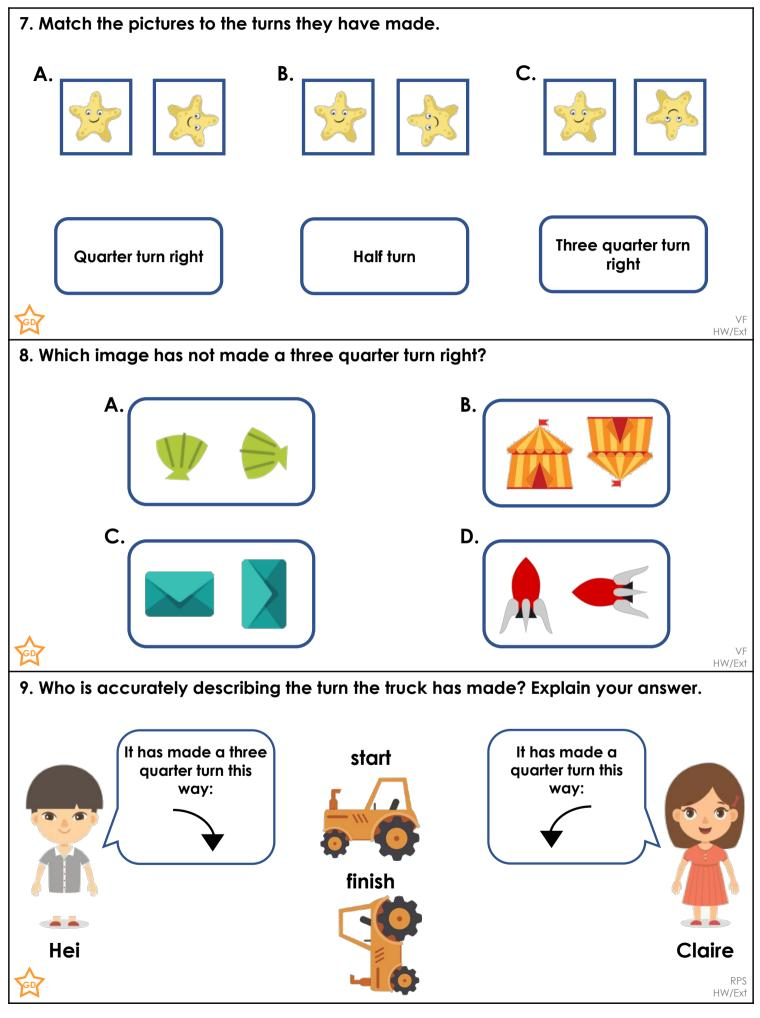


classroomsecrets.co.uk



Homework/Extension – Describe Turns – Year 1 Expected

Describe Turns



classroomsecrets.co.uk



Homework/Extension – Describe Turns – Year 1 Greater Depth

Homework/Extension Describe Turns

Developing

- 1. A. Half turn; B. Quarter turn to the left; C. Quarter turn to the right
- 2. C as it has made a half turn, not a quarter turn.
- 3. Ben is correct. The toy duck has made a quarter turn to the left.

Expected

- 4. A. Three quarter turn to the right; B. Quarter turn to the right; C. Half turn
- 5. B as it has made a half turn, not a full turn.

6. Both Fred and Sonia are correct. The dinosaur has made a half turn which could have been either to the left or the right.

Greater Depth

CLASSROOM Secrets

© Classroom Secrets Limited 2019

7. A. Quarter turn to the right; B. Three quarter turn to the right; C. Half turn

8. B as it has made a half turn, not a three quarter turn.

9. Both Hei and Claire are correct. The truck could have made a quarter turn to the left or a three quarter turn to the right.



