
Setting Description

There are a number of images of settings below. Choose one of these to look at carefully and write down in the boxes what you can see. You may want to add adjectives, verbs and adverbs as well. The final sheet asks you to come up with ideas about what you might feel, hear, smell or taste in your chosen setting.

On Friday, I will be asking you to use your work from today to help create a setting description.


Describe a beach




Describe a boat




Describe a bridge




Describe a cave




Describe a desert island




Describe a harbour




Describe the mountains




Describe a pond



Describe an underwater scene



Describe a wood



Look at your setting again and use the table below to describe what you might feel, hear, smell or taste!

| feel | hear | smell | taste |
|------|------|-------|-------|
| | | | |
| | | | |
| | | | |
| | | | |
| | | | |
| | | | |
| | | | |
| | | | |

